

Religion In The Diocese of Southwark An Overview of The 2021 UK Census Data





Contents

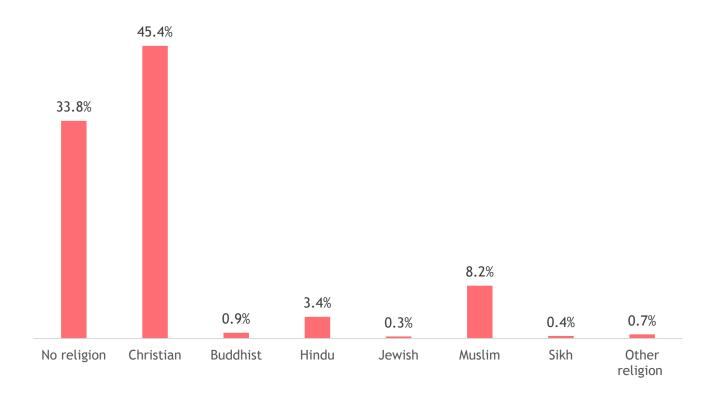
Diocese	4
Episcopal Area	5
Archdeaconry	6
Deanery	10

This report uses deanery-level census data to give a detailed overview of the religious demographic of the Diocese of Southwark. The census data were provided by the Church of England Data & Analysis team, based on figures published by the Office for National Statistics. For more information and data visit www.churchofengland.org/about/data-services.

Diocese

Diocese population

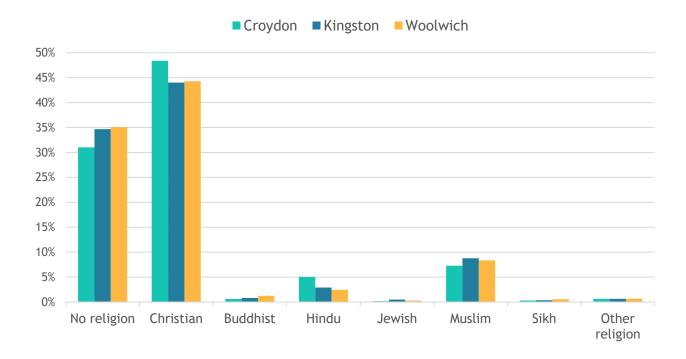
2,879,725



No religion	Christian	Buddhist	Hindu	Jewish	Muslim	Sikh	Other religion
972,163	1,306,588	26,117	97,165	9,551	236,269	11,795	18,880

Episcopal Area

Episcopal Area Population Croydon: 834,747 Kingston: 1,088,073

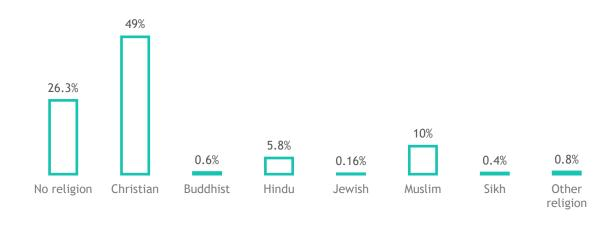


	Croy	vdon	King	Kingston		Woolwich	
No religion	258,995	31%	377,299	34.7%	335,869	35.1%	
Christian	403,860	48.4%	478,971	44%	423,757	44.3%	
Buddhist	5,123	0.6%	8,967	0.8%	12,027	1.3%	
Hindu	42,046	5%	31,613	2.9%	23,506	2.5%	
Jewish	1,495	0.2%	5,342	0.5%	2,714	0.3%	
Muslim	60,853	7.3%	95,498	8.8%	79,918	8.4%	
Sikh	2,537	0.3%	3,830	0.4%	5,428	0.6%	
Other religion	5,399	0.6%	6,999	7.3%	6,482	0.7%	

Archdeaconry

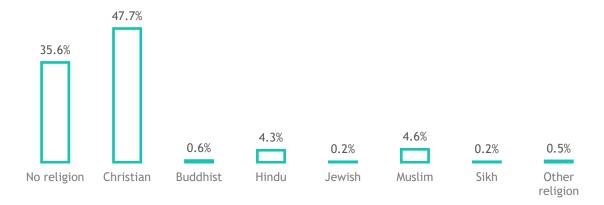
Archdeaconry Population						
Croydon Eniscopal Area	Croydon	414,164				
Croydon Episcopal Area	Reigate	420,583				
Kingston Episcopal Area	Lambeth	527,759				
Kiligstoli Episcopat Alea	Wandsworth	560,314				
Woolwich Enisconal Area	Lewisham & Greenwich	641,741				
Woolwich Episcopal Area	Southwark	315,164				

Croydon



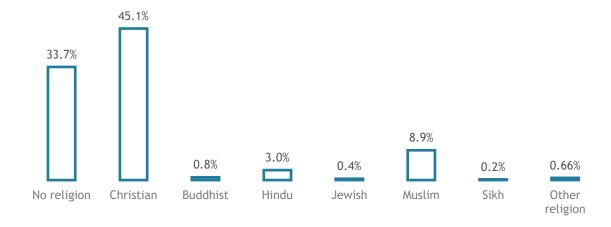
No religion	Christian	Buddhist	Hindu	Jewish	Muslim	Sikh	Other religion
109,070	203,066	2,478	23,975	683	41,375	1,746	3,309

Reigate



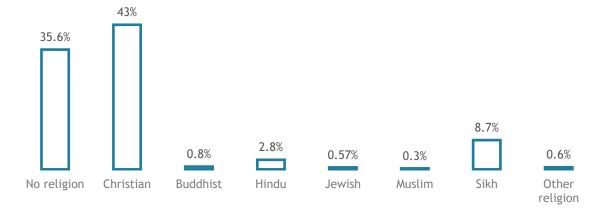
No religion	Christian	Buddhist	Hindu	Jewish	Muslim	Sikh	Other religion
114,476	136,913	3,056	3,539	1,241	30,541	649	2,175

Lambeth



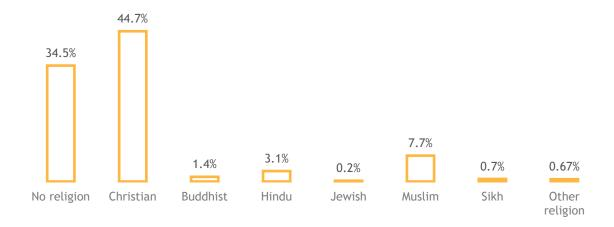
No religion	Christian	Buddhist	Hindu	Jewish	Muslim	Sikh	Other religion
177,634	237,938	4,347	15,662	2,119	46,761	1,136	3,503

Wandsworth



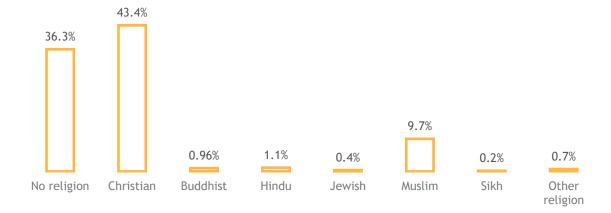
No religion	Christian	Buddhist	Hindu	Jewish	Muslim	Sikh	Other religion
114,476	136,913	3,056	3,539	1,241	30,541	649	2,175

Lewisham and Greenwich



No religion	Christian	Buddhist	Hindu	Jewish	Muslim	Sikh	Other religion
114,476	136,913	3,056	3,539	1,241	30,541	649	2,175

Southwark

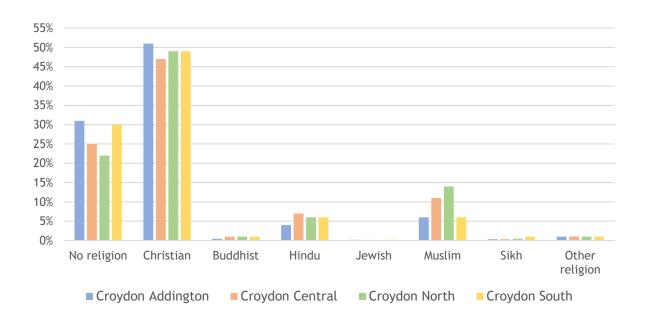


No religion	Christian	Buddhist	Hindu	Jewish	Muslim	Sikh	Other religion
114,476	136,913	3,056	3,539	1,241	30,541	649	2,175

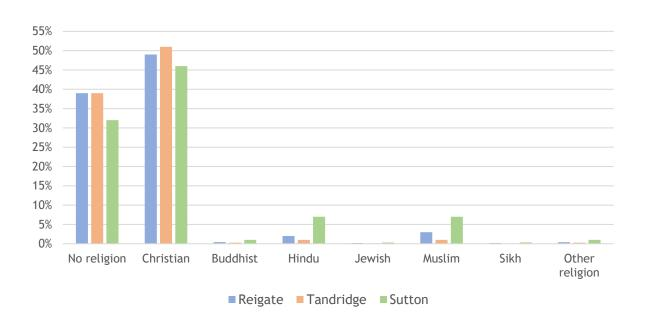
Deanery

Deanery Population							
		Croydon Addington	86,975				
	Archdeaconry of Croydon	Croydon Central	105,934				
	Archideaconly of Croydon	Croydon North	143,308				
Croydon Episcopal Area		Croydon South	77,947				
Lpiscopat / ii ca		Reigate	126,628				
	Archdeaconry of Reigate	Tandridge	90,608				
		Sutton	203,347				
		Merton	210,380				
	Archdeaconry of Lambeth	Lambeth North	163,157				
		Lambeth South	154,222				
Kingston		Battersea	96,072				
Episcopal Area	Archdeaconry of Wandsworth	Richmond and Barnes	76,460				
		Tooting	99,175				
		Wandsworth	130,337				
		Kingston	158,270				
		Deptford	87,651				
		Plumstead	145,526				
	Archdeaconry of Lewisham	East Lewisham	143,698				
	and Greenwich	West Lewisham	79,811				
		Eltham and Mottingham	73,412				
Woolwich		Charlton	111,643				
Episcopal Area		Cathedral	5,938				
	Archdeaconry of	Bermondsey and Rotherhithe	84,832				
	Southwark	Camberwell	90,289				
		Dulwich	61,807				
		Southwark and Newington	72,298				

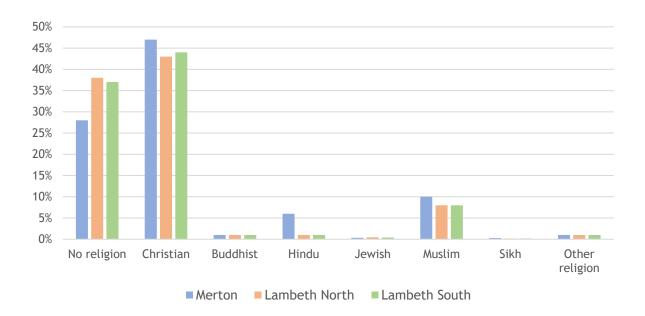
Croydon



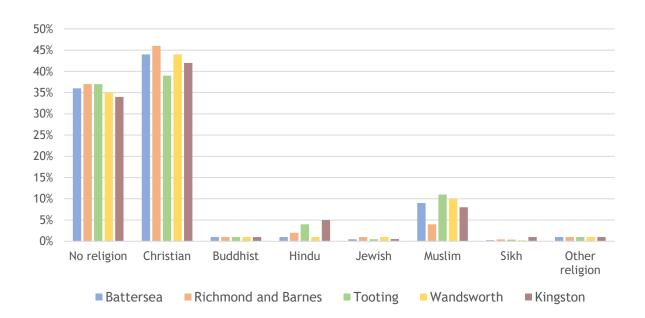
Reigate



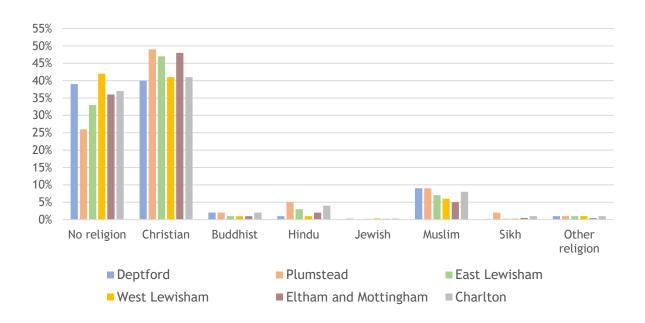
Lambeth



Wandsworth



Lewisham and Greenwich



Southwark

